# International Journal of Health Sciences and Research

ISSN: 2249-9571 www.ijhsr.org

Original Research Article

# Comparison of Lip Prints between Monozygotic and Dizygotic Twins

Ravi Sunder R<sup>1</sup>, Neelima P<sup>2</sup>

<sup>1</sup>Associate Professor, Department of Physiology, GIMSR, Visakhapatnam. <sup>2</sup>Associate Professor, Department of Anatomy, GIMSR, Visakhapatnam.

Corresponding Author: Ravi Sunder R

Received: 02/08/2016 Accepted: 16/09/2016 Revised: 24/08/2016

#### **ABSTRACT**

**Background:** Study of lip prints is called cheiloscopy. Identification of the individual by the patterns of lip prints has emerged out as one of the most efficient methods in crime investigation. The patterns vary widely among individuals, even between the twins.

Aims and objectives: To study the patterns of lip prints in monozygotic and dizygotic twins and to compare their uniqueness.

Materials and methods: A pair of monozygotic and a pair of dizygotic twins who are all females of 18-20 years age were asked to apply lipstick. The lip prints were obtained by asking them to press a folded white paper in between the lips. Images were captured and analyzed.

**Result: Monozygotic pair:** twin-1-type 1 pattern with very few ridges in all quadrants; twin-2- type 5 pattern with no ridges. Dizygotic pair: type-1 pattern with nearly equal number of ridges in all 4 quadrants in both twins.

Conclusion: Though monozygotic twins with identical features, two types of patterns (Type-1 and type-5) were detected and same type of pattern (type-1) is seen in dizygotic twins who had different features indicating a variation from the observation.

**Keywords:** Twins, lip prints, monozygotic, dizygotic.

### INTRODUCTION

Cheiloscopy is forensic a investigation technique that deals with identification of humans based on lips traces. [1] Lip prints were first described by Fisher in 1902. [2,3] Not only has it proven effective in identification of individuals, but its role in sex determination has also been investigated. [2] The wrinkles and groves on the labial mucosa, called as sulci laborium, form the characteristic lip print pattern. [1] These wrinkles were termed as "sulci labiorum rubrorum" by Tsuchihashi. [4] There are no changes in the lip prints during the entire life time of an individual. <sup>[5]</sup>

The uniqueness of the lip prints forms the basis for identification in crime investigation in the recent era. Does the uniqueness apply for twins too (dizygotic or monozygotic) is the subject for evaluation. Literature was scanty on the studies of lip prints on twins. Hence an attempt was made on the present study to evaluate the different patterns of lip prints in twins.

# MATERIALS AND METHODS

A pair of monozygotic and a pair of dizygotic twins formed the material for the study. Both pairs are females in the age group of 18-20 years. After taking verbal consent, they were asked to colour their lips with a pink coloured lipstick and the lip prints were obtained by pressing the paper with their lips. Images were captured and analyzed.

#### **RESULTS**

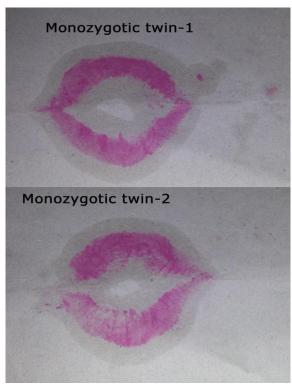
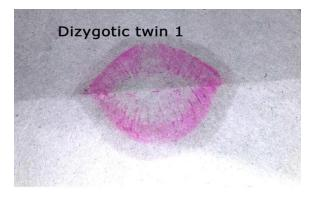


Figure 1: lip prints of monozygotic twins



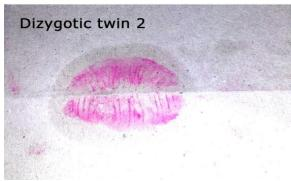


Figure 2: lip prints of dizygotic twins

Monozygotic pair: Twin-1: type-5 pattern with no clearly identifiable ridges and a mixed pattern which cannot be included in any other type. Twin-2: type-1 pattern with ridges extending till the margin. The

numbers of ridges are very few in each quadrant in both upper and lower lips. Though monozygotic, the twins had different patterns which form the hallmark of the study.

**Dizygotic pair:** both twins had a similar pattern i.e., type-1 with all the ridges extending till the vermilion border. The number of ridges in both twins is more or less equal with no gross difference. Though the girls are dizygotic twins with different features, they had similar lip prints.

# **DISCUSSION**

Cheiloscopy (from the Greek words, Cheilos = lips, Skopein = see) is the study [1] In 1932. lip prints. French criminologist Edmond Locard recommended the use of lip prints for the first time, while Le Moyne Snyder mentioned the use of lip prints in the identification of individuals in his book "Homicide Investigation" written in 1950. [6] Lip prints, a subspecialty of forensic odontology, is analogous to fingerprints. [7] Many studies have been performed to evaluate the uniqueness of the lip prints. [8-<sup>11]</sup> Tsuchihashi described 5 types of patterns of lip prints, [4] of which type 1 is the most common. Another study determines the importance of lip prints in determining sex. [12] Lip prints are unique to each individual and also between the twins. The present study determines the patterns of lip prints between the twins-both shared in monozygotic and dizygotic. Form the study, the lip prints between the dizygotic twins who share different features was the same. But the pattern varied between monozygotic twins. One twin from the monozygotic twin showed type-1 pattern but the other twin exhibited type-5 pattern. This shows that the patterns of lip prints vary even between monozygotic twins. This has to be dealt in detail in further studies with more number of twins.

### **CONCLUSION**

Lip prints vary between individuals analogous to finger prints. This is true even

between the twins. From the study, both the dizygotic twins showed a similar pattern of type-1 whereas one twin of monozygotic had type-1 and the other exhibited type-5 pattern of lip prints.

#### REFERENCES

- Rashmi Venkatesh, Maria Priscilla David. Cheiloscopy: An aid for personal identification J Forensic Dent Sci. 2011 Jul-Dec; 3(2): 67-70. doi: 10.4103/ 0975-1475. 92147 PMCID: PMC 3296377.
- 2. Rachna Kaul. Shreenivasa Murthy Padmashree, Padar Shastry Shilpa,-Nishat Sultana, and Suraksha Bhat. Cheiloscopic patterns in Indian population and their efficacy in sex determination: A randomized crosssectional study J Forensic Dent Sci. 2015 May-Aug; 7(2): 101-106. doi: 10.4103/0975-1475. 156192 PMCID: PMC4430566.
- Kasprzak J. Encyclopedia of Forensic Sciences. In: Siegel JA, Saukko PJ, Knupfer GC, editors. Cheiloscpy. 2nd ed. London: Academic Press; 2000. pp. 358-61.
- 4. Tsuchihashi Y. Studies on personal identification by means of lip prints. Forensic Sci. 1974; 3: 233-48. [PubMed]

- 5. Sivapathasundharam B, Prakash PA, Sivakumar G. Lip prints (cheiloscopy) Indian Dent Res. 2001; 12:234-7. [PubMed]
- 6. Snyder LM. Textbook of Homicide Investigation: Identification of Dead Bodies. 1950.
- 7. Acharya AB. Teaching forensic odontology: An opinion on its content and format. Eur J Dent Educ. 2006; 10:137-41. [PubMed]
- 8. Sandhu SV, Bansal H, Monga P, Bhandari R. Study of lip print pattern in a Punjabi population. J Forensic Dent Sci. 2012; 4:24-8. [PMC free article] [PubMed]
- 9. Kumar GS, Vezhavendhan N, Vendhan P. A study of lip prints among Pondicherry population. J Forensic Dent Sci.2012 Jul; 4(2):84-7. doi: 10.4103/0975-1475.109894.
- 10. Saraswathi T R, Mishra G, Ranganathan K. Study of lip prints. J Forensic Dent Sci 2009; 1:28-31.
- 11. Suzuki K, Tsuchihashi Y. A new attempt of personal identification by means of lip print. Can Soc Forensic Sci. 1971; 4:154-8.
- 12. Vahanwala S, Nayak CD, Pagare SS. Study of lip prints as an aid for sex determination. Med Leg Update. 2005; 5:93-8.

How to cite this article: Sunder RR, Neelima P. Comparison of lip prints between monozygotic and dizygotic twins. Int J Health Sci Res. 2016; 6(10):81-83.

\*\*\*\*\*